PRODUCT MONOGRAPH

Pr SPIRIVA®

Tiotropium Capsules for Oral Inhalation (18 μg tiotropium per capsule as tiotropium bromide monohydrate)

Capsules to be used only with the supplied HandiHaler® inhalation device

Bronchodilator

Boehringer Ingelheim (Canada) Ltd. 5180 South Service Road Burlington, Ontario L7L 5H4 Date of Revision: November 24, 2017

Submission Control No: 208665

BICL CCDS# 0251-08

Table of Contents

PART I: HEALTH PROFESSIONAL INFORMATION	
SUMMARY PRODUCT INFORMATION	3
INDICATIONS AND CLINICAL USE	
CONTRAINDICATIONS	
WARNINGS AND PRECAUTIONS	
ADVERSE REACTIONS	
DRUG INTERACTIONS	
DOSAGE AND ADMINISTRATION	15
OVERDOSAGE	16
ACTION AND CLINICAL PHARMACOLOGY	16
SPECIAL HANDLING INSTRUCTIONS	20
DOSAGE FORMS, COMPOSITION AND PACKAGING	20
PART II: SCIENTIFIC INFORMATION	23
PHARMACEUTICAL INFORMATION	23
CLINICAL TRIALS	24
DETAILED PHARMACOLOGY	28
TOXICOLOGY	32
REFERENCES	32
PART III: CONSUMER INFORMATION	35

Pr SPIRIVA®

Tiotropium Capsules for Oral Inhalation

(18 µg tiotropium per capsule as tiotropium bromide monohydrate)

Capsules to be used only with the supplied HandiHaler® inhalation device

Bronchodilator

PART I: HEALTH PROFESSIONAL INFORMATION

SUMMARY PRODUCT INFORMATION

Route of Administration	Dosage Form / Strength	Nonmedicinal Ingredients
Oral Inhalation	Capsule /18 μg	Lactose Monohydrate (which contains milk protein)

INDICATIONS AND CLINICAL USE

SPIRIVA (tiotropium bromide monohydrate) is indicated as a long-term once-daily maintenance bronchodilator treatment of airflow obstruction in patients with chronic obstructive pulmonary disease (COPD), including chronic bronchitis and/or emphysema.

SPIRIVA is **not** indicated as rescue medication for the relief of acute bronchospasm in COPD.

Geriatrics (\geq 65 years of age):

Elderly patients can use tiotropium at the recommended dose.

Pediatrics:

Safety and effectiveness of SPIRIVA in patients less than 18 years of age were not studied.

CONTRAINDICATIONS

SPIRIVA (tiotropium bromide monohydrate) is contraindicated in:

 patients with a history of hypersensitivity to tiotropium bromide, atropine or its derivatives (e.g. ipratropium), or to any component of this product (see WARNINGS AND PRECAUTIONS and DOSAGE FORMS, COMPOSITION AND PACKAGING).

WARNINGS AND PRECAUTIONS

General

Not for Acute Use

SPIRIVA (tiotropium bromide monohydrate), as a once daily maintenance bronchodilator, should not be used for the initial treatment of acute episodes of bronchospasm or for the relief of acute symptoms. In the event of an acute attack, a rapid-acting beta-2 agonist should be used.

When beginning treatment with SPIRIVA, patients who have been taking inhaled, short-acting bronchodilators on a regular basis (e.g., four times a day) should be instructed to discontinue the regular use of these drugs.

When prescribing SPIRIVA, the healthcare professional should also provide the patient with an inhaled, short-acting bronchodilator (i.e., short-acting beta-agonist) for treatment of COPD symptoms that occur acutely, despite regular once-daily use of SPIRIVA.

SPIRIVA should not be initiated in patients with acutely deteriorating COPD, which may be a life-threatening condition. If SPIRIVA no longer controls the symptoms of bronchoconstriction, or the patient's inhaled, short-acting beta2-agonist becomes less effective or the patient needs more inhalation of a short-acting bronchodilator than usual, these may be markers of deterioration of disease. In this setting, a re-evaluation of the patient and the COPD treatment regimen should be undertaken at once. Increasing the daily dosage of SPIRIVA beyond the recommended dose is not appropriate in this situation.

Excessive Use

SPIRIVA should not be used more frequently than once daily or at higher doses than recommended. SPIRIVA should not be administered concomitantly with other medicines containing a long-acting muscarinic antagonist, as this has not been studied, and an overdose may result.

Effects on Ability to Drive or Use Machines

No studies on the effects on the ability to drive and use machines have been performed. The occurrence of dizziness or blurred vision may influence the ability to drive and use machinery.

This product contains 5.5 mg of lactose monohydrate per capsule.

Anticholinergic Effects

Like other anticholinergic drugs, SPIRIVA should be used with caution in patients with narrow-angle glaucoma or urinary retention.

Worsening of Narrow-Angle Glaucoma

SPIRIVA should be used with caution in patients with narrow-angle glaucoma. Patients should be cautioned to avoid getting the drug powder into their eyes. They should be advised that this may result in precipitation or worsening of narrow-angle glaucoma. Prescribers and patients should be alert for signs and symptoms of acute narrow-angle glaucoma (e.g., eye pain or discomfort, blurred vision, visual halos or colored images in association with red eyes from conjunctival congestion and corneal edema). Instruct patients to consult a physician immediately should any of these signs or symptoms develop. Miotic drops alone are not considered to be effective treatment.

Worsening of Urinary Retention

SPIRIVA should be used with caution in patients with urinary retention. Prescribers and patients should be alert for signs and symptoms of prostatic hyperplasia or bladder-neck obstruction (e.g., difficulty passing urine, painful urination). Instruct patients to consult a physician immediately should any of these signs or symptoms develop.

Carcinogenesis and Mutagenesis

Animal data only. (See **TOXICOLOGY** section.)

Cardiovascular

Cardiovascular effects, such as cardiac arrhythmias (e.g. atrial fibrillation and tachycardia), may be seen after the administration of muscarinic receptor antagonists (see <u>ADVERSE</u> <u>REACTIONS</u>).

Immune

Hypersensitivity

Immediate hypersensitivity reactions, including urticaria, angioedema (including swelling of the lips, tongue or throat), rash, bronchospasm, anaphylaxis, or itching may occur after administration of SPIRIVA. If such a reaction occurs, therapy with SPIRIVA should be stopped at once and alternative treatments should be considered. Given the similar structural formula of atropine to tiotropium, patients with a history of hypersensitivity reactions to atropine or its derivatives should be closely monitored for similar hypersensitivity reactions to SPIRIVA.

Ophthalmologic

Worsening of Narrow-Angle Glaucoma (see Anticholinergic Effects).

Renal

As with all predominantly renally excreted drugs, SPIRIVA should be used only if the expected benefit outweighs the potential risk in patients with moderate to severe renal impairment (creatinine clearance ≤ 50 mL/min). These patients should be monitored closely for potential adverse drug reactions.

Worsening of Urinary Retention (see Anticholinergic Effects).

Respiratory

Paradoxical bronchospasm

Inhaled medicines may cause inhalation-induced bronchospasm. If this occurs, treatment with SPIRIVA should be discontinued immediately.

Special Populations

Pregnant Women: There is a limited amount of data from the use of tiotropium in pregnant women. Animal studies do not indicate direct or indirect harmful effects with respect to reproductive toxicity (please refer to the Toxicology section of the Monograph). Because animal reproduction studies are not always predictive of human response, SPIRIVA should be used during pregnancy only if the benefits outweigh any possible risk to the unborn child.

Labour and Delivery: The safety and effectiveness of SPIRIVA have not been studied during labour and delivery.

Nursing Women: Based on lactating rodent studies, a small amount of tiotropium (1.9%) is excreted in milk over two days. Clinical data from nursing women exposed to SPIRIVA are not available. SPIRIVA should not be used in nursing women unless the expected benefit outweighs any possible risk to the infant.

Pediatrics (< 18 years of age): Safety and effectiveness of SPIRIVA in patients less than 18 years of age were not studied.

ADVERSE REACTIONS

Adverse Drug Reaction Overview

Adverse reactions to SPIRIVA are similar in nature to reactions to other anticholinergic bronchodilators. Many of the listed undesirable effects can be assigned to the anticholinergic properties of SPIRIVA.

In controlled clinical studies, the commonly observed undesirable effects were anticholinergic undesirable effects such as dry mouth which occurred in approximately 4% of patients. In 28 clinical trials, dry mouth led to discontinuation in 18 of 9647 tiotropium treated patients (0.2 %).

Other undesirable effects consistent with anticholinergic effects include palpitations, supraventricular tachycardia, atrial fibrillation, blurred vision, glaucoma, constipation and intestinal obstruction including ileus paralytic as well as urinary retention.

An increase in anticholinergic effects may occur with increasing age.

Clinical Trial Adverse Drug Reactions

Because clinical trials are conducted under very specific conditions the adverse reaction rates observed in the clinical trials may not reflect the rates observed in practice and should not be compared to the rates in the clinical trials of another drug. Adverse drug reaction information from clinical trials is useful for identifying drug-related adverse events and for approximating rates.

Of the 1456 patients in the four one-year controlled clinical trials, 1207 patients in the two sixmonth controlled clinical trials and 5993 patients in the four year trial, 906, 402 and 2986 patients, respectively, were treated with SPIRIVA at the recommended dose of 18 µg once a day.

One-year studies

Four multi-center, one-year, controlled studies have evaluated once daily doses of SPIRIVA in patients with COPD. The following table shows adverse events that occurred with a frequency of $\geq 3\%$ in the SPIRIVA group in the placebo-controlled trials, and where the rates in the SPIRIVA group exceeded placebo by $\geq 1\%$. The frequency of corresponding events in the ipratropium-controlled trials are included for comparison.

Table 1: Adverse event incidence (% patients) in one-year COPD clinical trials

	Placebo Controlled Studies Combined Data (Trials 205.114/117 & 205.115/208)		Ipratropium Controlled Studies Combined Data (Trials 205.122A/126A & 205.122B/126B		
Body System	SPIRIVA	PLACEBO	SPIRIVA	IPRATROPIUM	
Event	[n=550]	[n=371]	[n=356]	[n=179]	
Body as a Whole					
Accidents	13	11	5	8	
Chest Pain (non-specific)	7	5	5	2	
Edema, Dependent	5	4	3	5	
Gastrointestinal System Disorders					
Abdominal Pain	5	3	6	6	
Constipation	4	2	1	1	
Dry Mouth*	16	3	12	6	
Dyspepsia	6	5	1	1	
Vomiting	4	2	1	2	
Musculo-skeletal System					
Myalgia	4	3	4	3	
Resistance Mechanism Disorders					
Infection	4	3	1	3	
Moniliasis	4	2	3	2	
Respiratory System (upper)					
Epistaxis	4	2	1	1	
Pharyngitis	9	7	7	3	
Rhinitis	6	5	3	2	
Sinusitis	11	9	3	2	
Upper Respiratory Tract Infection	41	37	43	35	
Skin and Appendage Disorders					
Rash	4	2	2	2	
Urinary System					
Urinary Tract Infection	7	5	4	2	

^{*} Dry mouth was usually mild and led to discontinuation of therapy in 0.3% of SPIRIVA treated patients.

Arthritis, coughing and influenza-like symptoms occurred at a rate of $\geq 3\%$ in the SPIRIVA treatment group, but were < 1% in excess of the placebo groups.

Other events that occurred in the SPIRIVA group at a frequency of 1 - 3% in the placebocontrolled trials and where the rates exceeded that in the placebo group include:

Body as a Whole: allergic reaction, leg pain;

Central and Peripheral Nervous System: dysphonia, paraesthesia;

Gastro-intestinal System Disorders: gastro-intestinal disorder not otherwise specified (NOS),

gastroesophageal reflux, stomatitis (including ulcerative stomatitis);

Metabolic and Nutritional Disorders: hypercholesterolemia, hyperglycemia;

Musculo-Skeletal System Disorders: skeletal pain;

Myo Endo Pericardial and Valve Disorders: angina pectoris (including aggravated angina pectoris);

Psychiatric Disorder: depression;

Resistance Mechanism Disorders: herpes zoster; Respiratory System Disorder (Upper): laryngitis;

Vision Disorder: cataract.

Adverse reactions with incidences > 0.1% and < 1% in excess of placebo include:

Cardiovascular system: tachycardia

Urinary system: difficulty urinating and urinary retention (in men with predisposing factors)

Hypersensitivity reactions: angio-oedema (1 of 906 patients in the four one-year trials).

As with other orally inhaled drugs, pharyngo-oral irritation and paradoxical bronchospasm were observed.

Six month studies

Two multi-center, six-month, salmeterol and placebo-controlled studies have evaluated once daily doses of SPIRIVA in patients with COPD. The following table shows adverse events where the frequency was $\geq 3\%$ in the SPIRIVA 18 µg once daily group and where the rates in the SPIRIVA group exceeded placebo by at least 1%.

Table 2. Adverse event incidence (% patients*) in six-month COPD clinical trials

	Combined Data (Trials 205.130 & 205.137)				
Body System	SPIRIVA	SALMETEROL	PLACEBO		
Event	[n=402]	[n=405]	[n=400]		
Body as a Whole					
Accidents	4.2	5.2	2.5		
Back Pain	4.0	4.0	3.0		
Headache	6.5	6.9	4.5		
Influenza Like Symptoms	6.7	5.2	4.0		
Gastrointestinal System Disorders					
Dry Mouth	8.2	1.7	2.3		
Respiratory System (upper)					
Pharyngitis	4.5	3.5	3.0		
Upper Respiratory Tract Infection	19.4	17.0	16.0		
Respiratory System (lower)					
Coughing	5.2	5.9	3.5		

^{*} Percentages are calculated using total number of patients treated as the denominator.

Long-Term (4-year) Study⁵

The long term effects of treatment with SPIRIVA was assessed in a four-year, multinational, placebo-controlled trial (205.235) involving 5,993 patients with COPD, during which all patients were permitted to use all respiratory medications as prescribed by their health care providers other than inhaled anticholinergics. In total, there were 9,468 person-years of exposure to tiotropium and 8,746 person-years of exposure to placebo, which includes the 30 day follow-up period.

Adverse events were experienced by 93% of the tiotropium group and 92% of the placebo group. The proportion of patients who experienced serious adverse events was 52% in the tiotropium group and 50% in the placebo group. Fatal events during the treatment period occurred in 381 patients (12.8%) in the tiotropium group and 411 (13.7%) in the placebo group.

Given the duration of the trial and differences in discontinuation rates, comparisons between study drugs are most appropriately assessed by examination of exposure adjusted rates (i.e. incidence rates). Incidence rates of selected events are computed as the number of patients experiencing an event divided by the person years at risk. Time at risk is time of exposure + 30 days for subjects who did not experience a specific event, and time from start of treatment to onset of a specific event for subjects who experienced this event. Rates are presented per 100 person-years of time at risk to tiotropium or placebo.

The most common adverse events were COPD exacerbations (65% of patients), pneumonia (14% of patients), and dyspnea (14% of patients). The incidence rate per 100 person years for COPD exacerbation was 45.5 and 38.1 for placebo and tiotropium, respectively. The rate per 100 person years for pneumonia was 5.14 in placebo and 4.94 in tiotropium group (Table 3).

Table 3: Frequency [N (%)] of patients with adverse events occurring with incidence of preferred term > 3% – using collapsed tiotropium preferred terms¹ - treated set (Trial 205.235)

	Tiotropium N=2986		Placebo N=3006		
	N (%)	N (%) IR ²		IR ²	
Total with adverse events	2764 (92.6)		2774 (92.3)		
COPD exacerbations	1934 (64.8)	38.1	1986 (66.1)	45.5	
Pneumonia	433 (14.5)	4.94	418 (13.9)	5.14	
Dyspnoea	364 (12.2)	4.09	443 (14.7)	5.49	
Nasopharyngitis	373 (12.5)	4.33	324 (10.8)	4.06	
Upper respiratory tract infection	298 (10.0)	3.38	290 (9.6)	3.57	
Hypertension	275 (9.2)	3.08	284 (9.4)	3.45	
Bronchitis	232 (7.8)	2.57	233 (7.8)	2.82	
Cough	238 (8.0)	2.64	213 (7.1)	2.57	
Back pain	198 (6.6)	2.18	188 (6.3)	2.25	
Urinary tract infections	190 (6.4)	2.08	169 (5.6)	2.00	
Sinusitis	194 (6.5)	2.14	160 (5.3)	1.90	
Influenza	158 (5.3)	1.73	158 (5.3)	1.87	
Headache	171 (5.7)	1.88	136 (4.5)	1.61	
Oedema	145 (4.9)	1.57	130 (4.3)	1.52	
Constipation	151 (5.1)	1.63	111 (3.7)	1.29	
Diarrhoea	138 (4.6)	1.50	122 (4.1)	1.43	
Cataract	120 (4.0)	1.30	123 (4.1)	1.45	
Atrial Fibrillation	119 (4.0)	1.28	113 (3.8)	1.32	
Mouth dry	152 (5.1)	1.68	80 (2.7)	0.93	
Depression	131 (4.4)	1.42	98 (3.3)	1.14	
Insomnia	131 (4.4)	1.42	91 (3.0)	1.06	
Arthralgia	125 (4.2)	1.36	94 (3.1)	1.10	
Benign prostatic hyperplasia	122 (4.1)	1.32	96 (3.2)	1.12	
Rhinitis	101 (3.4)	1.09	112 (3.7)	1.32	
Abdominal pain	113 (3.8)	1.22	96 (3.2)	1.12	
Respiratory failure	88 (2.9)	0.94	120 (4.0)	1.39	
Hypercholesterolaemia	104 (3.5)	1.12	97 (3.2)	1.13	
Nausea	93 (3.1)	1.00	94 (3.1)	1.09	
Dizziness	103 (3.4)	1.11	81 (2.7)	0.94	

¹ tiotropium preferred terms include multiple MedDRA preferred terms, ² incidence rate per 100 person years

Other than lung cancer, serious adverse events reported by >1% of patients in either treatment group were either cardiac or respiratory in nature and are displayed in Table 4.

The most common reason for discontinuation from treatment was due to an exacerbation of a patient's underlying respiratory disease.

Table 4: Frequency [n (%)] and incidence rate (per 100 person years) of patients experiencing serious adverse events¹ reported by >1% of patients in any treatment group according to system organ (SOC) class during the treatment period (from first to last day of study drug + 30 days). (Trials 205.235)

	Tiotropium N = 2986		Plac N = 3	
	N (%)	IR	N (%)	IR
Cardiac SOC	322 (10.8)	3.56	350 (11.6)	4.22
Angina	48 (1.6)	0.51	31 (1.0)	0.36
Atrial fibrillation	69 (2.3)	0.74	67 (2.2)	0.77
Cardiac failure	57 (1.9)	0.61	42 (1.4)	0.48
Cardiac failure congestive	27 (0.9)	0.29	42 (1.4)	0.48
Coronary artery disease	20 (0.7)	0.21	32 (1.1)	0.37
Myocardial infarction	65 (2.2)	0.69	84 (2.8)	0.97
Respiratory (lower) SOC	911 (30.5)	11.32	985 (32.8)	13.47
Bronchitis	35 (1.2)	0.37	27 (0.9)	0.31
COPD exacerbation	688 (23.0)	8.19	742 (24.7)	9.70
Dyspnea	36 (1.2)	0.38	54 (1.8)	0.62
Pneumonia	296 (9.9)	3.28	290 (9.6)	3.46
Respiratory failure	85 (2.8)	0.90	113 (3.8)	1.31

¹ excluding lung cancer (multiple different terms)

Consolidated Safety Database

Pooled analysis of Tiotropium / HandiHaler (Tio/HH) vs. Placebo studies

1) Clinical trial evidence. All Trial Participants.

Data included in this section are based on pooled data from 28 randomized placebo-controlled parallel group clinical trials in phase III and IV with treatment periods ranging between four weeks and four years. The cutoff date for these analyses was December 17, 2010. Adverse drug reactions were identified from data obtained in clinical trials. The clinical trial database includes 9, 647 tiotropium patients, contributing 12, 469 person years of exposure to tiotropium. Under each treatment, 'N with event' is the number of patients with the selected adverse drug reaction or adverse event.

The frequencies assigned to the undesirable effects listed below are based on crude incidence rates of adverse drug reactions (i.e. events attributed to tiotropium) observed in the tiotropium

group (9,647 patients) from 28 pooled placebo-controlled clinical trials with treatment periods ranging from four weeks to four years.

Frequency is defined using the following convention:

Very common ($\geq 1/10$); common ($\geq 1/100$ to < 1/10); uncommon ($\geq 1/1,000$ to < 1/100); rare ($\geq 1/10,000$ to < 1/1,000); very rare (< 1/10,000), not known (cannot be estimated from the available data).

Table 5: Adverse drug reactions

MedDRA Preferred Term	Frequency	
Metabolism and nutrition disorders		
Dehydration	Not known*	
Nervous system disorders		
Dizziness	Uncommon	
Insomnia	Rare	
Eye disorders		
Vision blurred	Uncommon	
Glaucoma	Rare	
Intraocular pressure increased	Rare	
Cardiac disorders		
Atrial fibrillation	Uncommon	
Supraventricular tachycardia	Rare	
Tachycardia	Rare	
Palpitations	Rare	
Respiratory, thoracic and mediastinal disorders		
Pharyngitis	Uncommon	
Dysphonia	Uncommon	
Cough	Uncommon	
Bronchospasm	Rare	
Epistaxis	Rare	
Laryngitis	Rare	
Sinusitis	Rare	
Gastrointestinal disorders		
Dry mouth, usually mild	Common	
Stomatitis	Rare	
Gastrooesophageal reflux disease	Uncommon	
Constipation	Uncommon	
Intestinal obstruction, including ileus paralytic	Rare	
Gingivitis	Rare	
Glossitis	Rare	
Oropharyngeal candidiasis	Uncommon	
Dysphagia	Rare	

MedDRA Preferred Term	Frequency	
Skin and subcutaneous tissue disorders, Immune		
system disorders:		
Rash	Uncommon	
Urticaria	Rare	
Pruritus	Rare	
Hypersensitivity (including immediate reactions)	Rare	
Angioedema	Rare	
Skin infection, skin ulcer	Not known*	
Dry skin	Not known*	
Musculoskeletal and connective tissue disorders		
Joint swelling	Not known*	
Renal and urinary disorders		
Dysuria	Uncommon	
Urinary retention (usually in men with predisposing	Uncommon	
factors)		
Urinary tract infection	Rare	

^{*}no events attributed to tiotropium in 9,647 tiotropium treated patients; however, events are considered adverse drug reactions associated with tiotropium

Post-Market Adverse Drug Reactions

The following adverse reactions have been identified primarily by reporting in the worldwide post-marketing experience of SPIRIVA HandiHaler[®]: dysphonia, epistaxis, palpitations, dizziness, rash, urticaria, pruritus, atrial fibrillation, tachycardia.

Post-marketing adverse experiences also include rare reports of syncope/loss of consciousness, chest pain, myocardial infarction, angina pectoris, arrhythmia, and cardiac failure. Because these reactions are reported voluntarily from a population of uncertain size, it is not always possible to reliably estimate their frequency or establish a causal relationship to drug exposure.

DRUG INTERACTIONS

Overview

Tiotropium is mainly excreted renally (approximately 74% of the intravenously administered dose). The remaining dose is mainly nonenzymatically cleared with a minor portion (<20% of intravenous dose) being metabolized by CYP2D6 and CYP3A4 (Refer to the Metabolism section of the monograph). Tiotropium does not inhibit cytochrome P450 1A1, 1A2, 2B6, 2C9, 2C19, 2D6, 2E1, 3A4 even in supratherapeutic concentrations, which makes clinically relevant metabolic interactions with tiotropium unlikely.

Although no formal drug interaction studies have been performed, tiotropium bromide has been

used concomitantly with other drugs commonly used in the treatment of COPD including sympathomimetic bronchodilators, methylxanthines, and oral and inhaled steroids, without clinical evidence of drug interactions.

Anticholinergics

The chronic co-administration of tiotropium bromide with other anticholinergic-containing drugs has not been studied. Therefore, the chronic co-administration of other anticholinergic drugs with SPIRIVA is not recommended.

DOSAGE AND ADMINISTRATION

Dosing Considerations

- Counselling by doctors on smoking cessation should be the first step in treating patients with COPD, who smoke, independent of the clinical presentation i.e. chronic bronchitis (with or without airflow limitation) or emphysema. Cessation of smoking produces dramatic symptomatic benefits and has been shown to confer a survival advantage.
- Elderly patients, hepatically impaired patients, and renally impaired patients can use SPIRIVA at the recommended dose. However, as with all renally excreted drugs, SPIRIVA use should be monitored closely in patients with moderate to severe renal impairment.
- There is no experience with SPIRIVA in infants and children and therefore should not be used in the age group.

Recommended Dose and Dosage Adjustment

The recommended dosage of SPIRIVA (tiotropium bromide monohydrate) is inhalation of the contents of one capsule (18 µg) once daily.

The capsule must not be swallowed.

Missed Dose

Patients should be advised that if they forget to take a dose, they should take one as soon as they remember but do not take two doses at the same time or on the same day. Then take the next dose as usual.

Patients should be advised that if they take more SPIRIVA 18 microgram than they should – talk to their doctor immediately.

Administration

SPIRIVA should be administered once daily, at the same time of day, by inhalation only through the HandiHaler inhalation device. To ensure proper administration of SPIRIVA, the doctor or other qualified health care professional should teach the patient how to operate the HandiHaler inhalation device (see Part III CONSUMER INFORMATION).

OVERDOSAGE

High doses of tiotropium bromide may lead to signs and symptoms of exaggerated anticholinergic effects, such as constipation, voiding difficulties or increased intraocular pressure causing pain, vision disturbances or reddening of the eye. Should signs of serious anticholinergic toxicity appear, vital signs should be carefully monitored and appropriate therapy should be initiated.

There were no systemic anticholinergic adverse effects following a single inhaled dose of up to 282 μ g tiotropium in healthy volunteers. Additionally, no relevant adverse effects, beyond bilateral conjunctivitis and dry mouth were observed following 7 day dosing with up to 141 μ g tiotropium/day in healthy volunteers, (which resolved while still under treatment). In a multiple dose study in COPD patients with a maximum daily dose of 36 μ g tiotropium over four weeks, dry mouth was the only observed adverse event attributable to tiotropium.

Accidental Ingestion

Acute intoxication by inadvertent oral ingestion of SPIRIVA capsules is unlikely since the drug has a low oral bioavailability.

For management of a suspected drug overdose, contact your regional Poison Control Centre.

ACTION AND CLINICAL PHARMACOLOGY

Mechanism of Action

Tiotropium is a long acting muscarinic receptor antagonist (LAMA), also known as an anticholinergic. It has a similar affinity to the subtypes of muscarinic receptors M1 to M5. In the lungs, inhibition of M3-receptors at the smooth muscle results in relaxation of the airways. The competitive and reversible nature of antagonism was shown with human and animal origin receptors and isolated organ preparations. Tiotropium bromide is a quaternary ammonium molecule with duration of action sufficient to provide 24 hours of bronchoprotection with oncea-day inhalational administration.

The long duration of action of tiotropium is thought to be due to its slow dissociation kinetics from the muscarinic M₃-receptor subtype. Dissociation from M2-receptors is faster than from M3, which in functional in vitro studies, elicited (kinetically controlled) receptor subtype selectivity of M3 over M2. As an N-quaternary anticholinergic, tiotropium is topically selective

when administered by inhalation to the lung. Pharmacological in vitro and in vivo studies profiled tiotropium as a potent, long acting bronchodilator suitable for a once-daily dose regimen.

Pharmacodynamics

Primary Pharmacodynamic Effects

The primary pharmacodynamic effect in subjects with COPD following inhalation of tiotropium is bronchodilation, which is primarily a site-specific, rather than a systemic effect. Tiotropium bromide, administered once daily in the COPD population, provided significant improvement in lung function (forced expiratory volume in one second, FEV1 and forced vital capacity, FVC) within 30 minutes following the first dose which was maintained for 24 hours.

The time course of the effect of SPIRIVA was determined in a randomized, placebo-controlled 6-week clinical study that included spirometry measurements every 3 hours in 105 COPD patients.

SPIRIVA administered once daily provided significant improvement in lung function (forced expiratory volume in one second, FEV₁; and forced vital capacity, FVC) within 30 minutes following the first dose and was maintained for 24 hours whether SPIRIVA was administered in the morning or in the evening.

Repeated inhalation of SPIRIVA has not been linked with tolerance towards bronchodilatory effects of the drug.

Onset of Pharmacodynamic Steady State

Study results supported that pharmacodynamic steady state was attained within the first week of dosing with the majority of bronchodilation observed by the third day; additionally, the multiple dose studies supported the once daily dosing regimen for tiotropium administered by inhalation of a dry powder formulation.

Secondary Pharmacodynamic Effects

Studies with supratherapeutic doses have confirmed that reduced salivation is among the most sensitive effects. This clinical physiologic effect is mirrored by reports of dry mouth.

Cardiac Electrophysiology:

In a multicenter, randomized, double-blind trial using tiotropium dry powder for inhalation that enrolled 198 patients with COPD, the number of subjects with changes from baseline-corrected QT interval of 30 to 60 msec was higher in the tiotropium group as compared with placebo. This difference was apparent using both the Bazett (QTcB) [20 (20%) patients vs., 12 (12%) patients] and Fredericia (QTcF) [16 (16%) patients vs. 1 (1%) patient] corrections of QT for heart rate. No

patients in either group had either QTcB or QTcF of >500 msec. Other clinical trials with tiotropium did not detect an effect of the drug on QTc intervals.

The effect of tiotropium dry powder for inhalation on QT interval was also evaluated in a randomized, placebo- and positive-controlled crossover study in 53 healthy volunteers. Subjects received tiotropium inhalation powder 18 mcg, 54 mcg (3 times the recommended dose), or placebo for 12 days. ECG assessments were performed at baseline and throughout the dosing interval following the first and last dose of study medication. Relative to placebo, the maximum mean change from baseline in study-specific QTc interval was 3.2 msec and 0.8 msec for tiotropium inhalation powder 18 mcg and 54 mcg, respectively. No subject showed a new onset of QTc >500 msec or QTc changes from baseline of ≥60 msec.

Pharmacokinetics

Tiotropium bromide is a non-chiral quaternary ammonium compound and is sparingly soluble in water. It is administered via inhaler by dry powder inhalation. Generally with the inhaled route of administration, the majority of the delivered dose is deposited in the gastrointestinal tract, and to a lesser extent in the intended organ of the lung. Some of the pharmacokinetic data described below were obtained with higher doses than recommended for therapy.

Absorption:

Following dry powder inhalation by young healthy volunteers, the absolute bioavailability of 19.5% suggests that the fraction reaching the lung is highly bioavailable. Oral solutions of tiotropium have an absolute bioavailability of 2 - 3%. Food is not expected to influence the absorption of tiotropium. Maximum tiotropium plasma concentrations were observed 5 – 7 minutes after inhalation. At steady state, peak tiotropium plasma concentrations in COPD patients were 12.9 pg/mL and decreased rapidly in a multi-compartmental manner. Steady state trough plasma concentrations were 1.71 pg/mL and were reached by day 7, with no accumulation thereafter.

Distribution:

The drug has a plasma protein binding of 72% and shows a volume of distribution of 32 L/kg. Local concentrations in the lung are not known, but the mode of administration suggests substantially higher concentrations in the lung. Studies in rats have shown that tiotropium does not penetrate the blood-brain barrier to any relevant extent.

Metabolism:

The extent of biotransformation is small. This is evident from a urinary excretion of approximately 74% of unchanged substance after an intravenous dose to young healthy volunteers. Tiotropium, an ester, is nonenzymatically cleaved to the alcohol N-methylscopine and dithienylglycolic acid, both not binding to muscarinic receptors.

In-vitro experiments with human liver microsomes and human hepatocytes suggest that some further drug (<20% of dose after intravenous administration) is metabolized by cytochrome P450 dependent oxidation and subsequent glutathione conjugation to a variety of Phase II-metabolites. This enzymatic pathway can be inhibited by the CYP450 2D6 (and 3A4) inhibitors, quinidine, ketoconazole and gestodene. Thus CYP450 2D6 and 3A4 are involved in the metabolic pathway that is responsible for the elimination of a smaller part of the dose. Tiotropium bromide even in supra-therapeutic concentrations does not inhibit cytochrome P450 1A1, 1A2, 2B6, 2C9, 2C19, 2D6, 2E1 or 3A in human liver microsomes.

Excretion:

The effective half-life of tiotropium bromide ranges between 27 to 45 h following inhalation by COPD patients.

Intravenously administered tiotropium bromide to young healthy volunteers is mainly excreted unchanged in urine (74%) with a total clearance of 880 mL/min.

After dry powder inhalation to COPD patients to steady state, urinary excretion is 7% (1.3 µg) of the unchanged dose over 24 hours, the remainder being mainly non-absorbed drug in gut that is eliminated via the faeces.

The renal clearance of tiotropium exceeds the creatinine clearance indicating secretion into the urine. After chronic once daily inhalation by COPD patients, pharmacokinetic steady state was reached by day 7 with no accumulation thereafter.

Special Populations and Conditions

Pediatrics: Pharmacokinetics in children were not investigated as tiotropium development is currently restricted to therapy for COPD in adults.

Geriatrics: As expected for all predominantly renally excreted drugs, advanced age (\geq 65 years) was associated with a decrease of tiotropium renal clearance from 365 mL/min in COPD patients < 65 years to 271 mL/min in COPD patients \geq 65 years. This did not result in a corresponding increase in AUC_{0-6,ss} or C_{max,ss} values.

Gender: Based on a pooled analysis of pharmacokinetic data, the exposure to tiotropium was not found to differ by sex.

Hepatic Insufficiency:

The effects of hepatic impairment on the pharmacokinetics of tiotropium were not studied. However, impaired liver function is not expected to have any clinically relevant influence on tiotropium pharmacokinetics since tiotropium is predominantly cleared by renal elimination and by non-enzymatic ester cleavage to products that do not bind to muscarinic receptors.

Renal Insufficiency:

Once daily inhaled administrations of tiotropium to steady-state in COPD patients with mild renal impairment (creatinine clearance 60-< 90 ml/min) resulted in similar AUC_{0-6,ss} and C_{max,ss} values compared to patients with normal renal function. Moderate renal impairment (creatinine clearance 30-<60 mL/min) resulted in modestly higher AUC_{0-6,ss} (approximately 54% higher) and C_{max,ss} (approximately 15% higher) values compared to patients with COPD with normal renal function (creatinine clearance ≥ 90 mL/min).

In patients with severe renal impairment (creatinine clearance <30 mL/min), a single intravenous administration of tiotropium bromide resulted in approximately 94% higher AUC₀₋₄ and 52% higher C_{max} compared to patients with normal renal function.

STORAGE AND STABILITY

After opening a strip, the in-use shelf life of the remaining capsules in the strip is 5 days. If more than one capsule is exposed to air inadvertently, the exposed unused capsules must be discarded.

SPECIAL HANDLING INSTRUCTIONS

Temperature

Store capsules and HandiHaler device between 15-25°C. Do not freeze.

Moisture

Protect from moisture.

Do not store SPIRIVA capsules in the HandiHaler device.

DOSAGE FORMS, COMPOSITION AND PACKAGING

SPIRIVA capsules, containing 18 µg tiotropium (equivalent to 22.5 µg tiotropium bromide monohydrate), are light green, with TI 01 printed on one side of the capsule and the Boehringer Ingelheim company logo on the other side. SPIRIVA capsules also contain lactose monohydrate (which contains milk protein) as a "carrier". The dry powder within the capsule is intended for oral inhalation only.

SPIRIVA capsules are partially filled but contain exact amount of medication as declared on the label.

Ten SPIRIVA capsules are packaged in an aluminum/PVC/aluminum blister card. One blister card consists of two 5-cavity strips joined along a perforated line.

The following pack types are available:

- Carton of 30 SPIRIVA capsules (3 blister cards) and one HandiHaler device.
- Carton of 10 SPIRIVA capsules (1 blister card) and one HandiHaler device.

Refill packs:

• Carton of 30 SPIRIVA capsules (3 blister cards)

INHALATION DEVICE

The HandiHaler inhalation device is a reusable plastic device used for the administration of SPIRIVA capsules. It is gray colored with "HandiHaler", "Boehringer Ingelheim", and the Boehringer Ingelheim company logo, printed on the front face.

The HandiHaler operates with flow rates as low as 20 L/min. *All patients, regardless of their disease severity, achieved sufficient flows through the HandiHaler*. To use the delivery system, a SPIRIVA capsule is placed in the center chamber of the HandiHaler inhalation device and the capsule is pierced by pressing and releasing the green piercing button on the side of the device. The tiotropium formulation is dispersed into the air stream when the patient inhales slowly and deeply through the mouthpiece.

The HandiHaler inhalation devices are available individually.

PART II: SCIENTIFIC INFORMATION

PHARMACEUTICAL INFORMATION

Drug Substance

Proper name: tiotropium bromide monohydrate

Chemical name: $(1\alpha,2\beta,4\beta,5\alpha,7\beta)$ -7-[Hydroxydi-2-thienylacetyl)oxy]-9,9dimethyl-3-

oxa-9-azoniatricyclo[3.3.1.0^{2,4}]nonane bromide monohydrate

Molecular formula and molecular mass: C₁₉H₂₂NO₄S₂Br • H₂O; 490.4

Structural formula:

Physicochemical properties:

Description: white or yellowish white powder. It is sparingly

soluble in water and soluble in methanol.

Polymorphism: three crystalline forms are possible, the monohydrate

and two anhydrous forms

Melting Point: between 225° C and 235° C

pH (1% aqueous solution): 5.0 - 5.6

Apparent Partition $\log P_{\rm app} = -2.28$

Coefficient:

CLINICAL TRIALS

Long-term clinical trials (6 Months to 1 Year Trials)

Study demographics and trial design

The efficacy and safety of SPIRIVA were evaluated in six (6) Phase 3 studies in 2663 COPD patients with moderate to severe airway obstruction, 1308 receiving SPIRIVA: two 1-year, placebo-controlled studies, two 6-month, placebo-controlled studies and two 1-year, ipratropium-controlled studies. All studies were randomized, double-blind, (double-dummy-active control), controlled, parallel group studies which followed nearly identical protocols with identical patient inclusion and exclusion criteria. In all studies, tiotropium was administered as a once-daily inhaled dose of 18 µg via the HandiHaler inhalation device.

Table 6: Summary of patient demographics

Study#	Trial design	Dosage, route of administration and duration	Study subjects (n=number)	Mean age (Range)	Gender
205.114/117, 205.115/208	Multi-centre, placebo- controlled, randomized, double-blind, parallel group	Tiotropium 18 µg, once-daily oral inhalation, 1 year duration	Tiotropium n = 550 Placebo n = 371	65 years (39-87)	m&f
205.122A/126A, 205.122B/126B	Multi-centre, active controlled, randomized, double-blind, parallel group	Tiotropium 18 µg, once-daily oral inhalation, 1 year duration	Tiotropium n = 356 Ipratropium n = 179	64 years (41-82)	m&f
205.130, 205.137	Multi-centre, active and placebo- controlled, randomized, double-blind, parallel group	Tiotropium 18 µg, once-daily oral inhalation, six months duration	Tiotropium n = 402 Salmeterol n = 405 Placebo n = 400	64 years (39-87)	m&f

The main inclusion criteria were patients 40 years of age or older, diagnosis of COPD with screening $FEV_1 \le 65\%$ of predicted normal, and a history of smoking of 10-pack years or more. The main exclusion criterion was significant disease other than COPD which in the opinion of the investigator, precluded the patient's participation in this study.

Lung Function

For all 6 clinical trials, the primary efficacy parameter was trough FEV₁ as an index of bronchodilator efficacy.

In all studies, a single 18 μ g dose of SPIRIVA provided significant improvement in pulmonary function (mean FEV₁ increase of 11% or more) within 30 minutes following administration; the response reached a peak within 3 hours and was maintained for 24 hours.

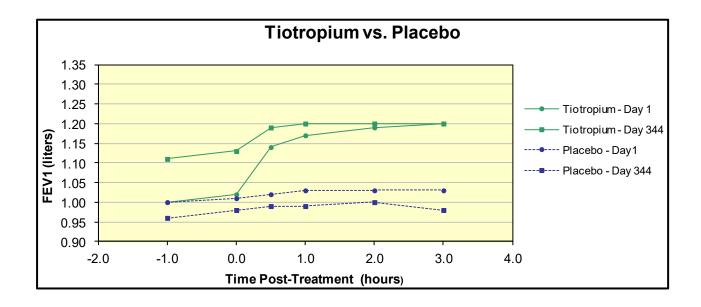
Following one year treatment, SPIRIVA induced a sustained increase (> 120 mL) over baseline in trough FEV₁ (23 - 24 hrs post dose) with no evidence of tolerance. The difference in trough FEV₁ at the end of one year with SPIRIVA was 150 mL (p < 0.001).

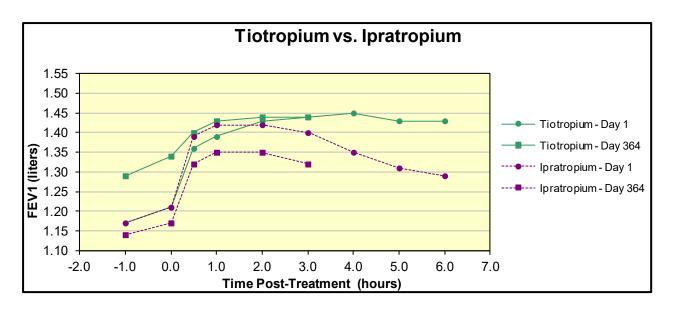
In the two six-month studies, SPIRIVA performed consistently better than salmeterol in trough response over the 24 weeks of the study. The difference between SPIRIVA and salmeterol for trough response was not statistically significant in one of the six-month studies while in the other the difference was statistically significant.

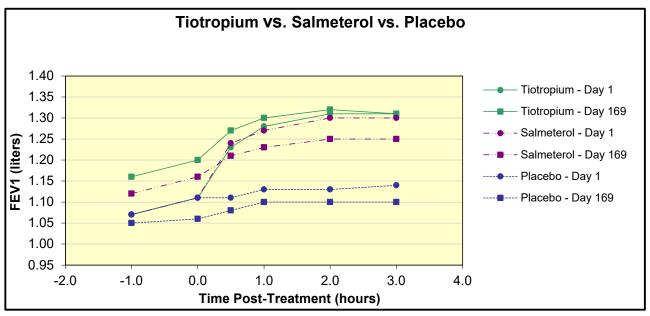
A similar pattern of response was observed for FVC over the six-month and one-year treatment periods.

SPIRIVA improved morning and evening peak expiratory flow rate (PEFR) as measured by patients'daily recordings.

Use of SPIRIVA was associated with a reduced requirement for rescue bronchodilator medications. No age or sex-related differences in efficacy were observed.







Dyspnea and Health-related Quality of Life

In addition to lung function, Transition Dyspnea Index (TDI), as an index of dyspnea, was measured in all six trials. TDI was a secondary variable in the four 1 year studies; the protocols of the two six-month studies were amended to include TDI as a co-primary variable after the trials were completed, but before the blind was broken. TDI focal score ≥ 1 was considered to be clinically significant. The proportion of patients achieving a clinically meaningful response (responders) was compared.

Improvement in dyspnea as measured by TDI occurred within the first 8 days of treatment and was-sustained over the one-year treatment period. In both the one-year and six-month trials, the

proportion of patients achieving a clinically meaningful response (TDI focal score ≥ 1 was considered to be clinically significant and such patients were considered responders) was 46.0% and 43.1% for SPIRIVA, and 28.6% and 29.8% for placebo, respectively.

Improvement in disease-specific quality of life was assessed using the St. George's Respiratory Questionnaire. SPIRIVA improved health-related quality of life which was maintained over the treatment period.

Exercise Tolerance

Two multicentre, double-blind, placebo-controlled trials were conducted to evaluate the efficacy and safety of 6 weeks of treatment with SPIRIVA in 459 patients with COPD. The primary efficacy endpoint was submaximal exercise tolerance as measured by endurance time (ET) to symptom limitation during constant work rate cycle exercise at 75% of maximal work capacity on day 42 of the randomized treatment phase.

Table 7: Summary of patient demographics for clinical trials in exercise tolerance programme

Study #	Trial design	Dosage, route of administration and duration	Study subjects (n=number)	Mean age (Range)	Gender
205.131	Multi-centre, placebo- controlled, randomized, double-blind, parallel group	Tiotropium 18 µg, once-daily oral inhalation, 6 weeks duration	Tiotropium n = 98 Placebo n = 100	60.5 (40-71)	m&f
205.223	Multi-centre, placebo- controlled, randomized, double-blind, parallel group	Tiotropium 18 µg, once-daily oral inhalation, 6 weeks duration	Tiotropium n = 131 Placebo n = 130	62.6 (41-75)	m&f

Study results

The results of these trials showed that SPIRIVA significantly improved symptom-limited exercise tolerance by 102 seconds (geometric mean ET compared with placebo adjusted for baseline , p=0.0012) in Trial 205.131, and 100 seconds (median ET change from baseline compared with placebo, p=0.0003) in Trial 205.223. The increased endurance time was associated with a reduction in lung hyperinflation and dyspnea during exercise.

COPD Exacerbations

The effect of SPIRIVA on COPD exacerbations was investigated in a randomized, double-blind, placebo-controlled trial of 1,829 patients with COPD over a 6 month period. The study enrolled patients from one health care system (US Veterans Affairs). The mean age of these patients was 68 years and about 98.5% were male. At baseline, the mean FEV₁ was 1.04L and the mean predicted FEV₁ was 35.6%. About 29% of patients were using home oxygen at the entry of this study.

In this six month trial, a COPD exacerbation was defined as a complex of respiratory symptoms (increased or new onset) of more than one of the following: cough, sputum, wheezing, dyspnea or chest tightness with a duration of at least three days requiring treatment with antibiotics and/or systemic steroids and/or hospital admission (including ER visits greater than 24 hours). Although there is no consensus with respect to a definition of COPD exacerbation and its classification, the definition used in this trial has been used in a number of large clinical trials.

Study results

The results of this trial showed that SPIRIVA reduced the proportion of patients who experienced at least one COPD exacerbation (27.9% vs. 32.3%, p=0.0368) and reduced the number of exacerbations by 18.8% (0.853 vs. 1.051 events per patient year of exposure, p=0.0028) compared to placebo. Seven percent of patients in the SPIRIVA group and 9.5% of patients in the placebo group were hospitalized due to a COPD exacerbation (p=0.056).

Table 9:	Efficacy end	lpoint from	trial	205.266

	Tiotropiun	Placebo	P-value	Absolute difference and
	N=914	N=915		95%CI
The percent of patients with a	27.9%	32.3%	0.0368	-4.4%
COPD exacerbation				(-0.1%,-8.7%)
Mean number of COPD	0.853	1.051	0.0028	-0.198 events per patient
exacerbations/patient -year				year of exposure

DETAILED PHARMACOLOGY

Animal Pharmacology

In vitro studies have shown that tiotropium is a potent, reversible, M₃-selective muscarinic receptor antagonist. Tiotropium's long duration of action is thought to be due to its high affinity and slow dissociation kinetics from the muscarinic M₃-receptor subtype. The M₃-receptor is the main muscarinic receptor subtype involved in the bronchoconstriction induced by acetylcholine. Among the other muscarinic receptor subtypes of known physiological relevance, M₂-receptors are responsible for the effects of parasympathetic inhibition of heart rate. Tiotropium has a higher affinity for human muscarinic 3 (hm₃)-receptors (K_D value: 8.89 pmol/L) than for hm₂-

receptors. In addition, and most importantly, tiotropium dissociates only very slowly from hm₃-receptors.

The high potency and long duration of action of tiotropium, suggested by the *in vitro* studies, has been confirmed *in vivo* in various animal models. Following single inhaled doses in guinea pigs and dogs, tiotropium was shown to be at least as potent as ipratropium with a significantly longer duration of action. In conscious guinea pigs, a concentration dependent protective effect against bronchospastic collapse induced by acetylcholine challenge was shown for both tiotropium and ipratropium.

Systemic effects of tiotropium are very limited. A conventional battery of safety pharmacology studies has been conducted. Tiotropium induced, after parenteral administration (s.c. or i.v.), typical systemic peripheral anticholinergic effects: inhibition of salivary, lacrimal and gastric acid excretions, mydriasis, tachycardia and delayed intestinal transit. This was expected since most of the affected functions are controlled through muscarinic M₃- (salivary and lacrimal secretions, intestinal transit), and/or M₁- (gastric acid secretion, pupillary diameter) or M₂- (heart rate) receptor subtypes. At the parenteral dosages used, sufficient plasma concentrations of tiotropium are obtained that can block all three subtypes of muscarinic receptors. After inhalation administration, however, pharmacologically effective doses were shown to be devoid of systemic anticholinergic effects in both guinea pigs and dogs. The therapeutic window between bronchoprotection and inhibition of salivation is maintained even after repeated administration of tiotropium up to 14 days.

Similar peripheral anticholinergic effects were also observed after oral administration of tiotropium although equipotent oral doses were approximately 100-fold higher than parenteral doses. This indicates an extremely low absorption of tiotropium from the gastrointestinal tract.

The absence of CNS-related effects of tiotropium is in accordance with the assumption that this quaternary charged molecule is unable to penetrate the blood-brain barrier. Studies in rats have shown that tiotropium does not penetrate the blood-brain barrier to any relevant extent. Most importantly, a clear dissociation between bronchoprotective effects and the above mentioned systemic anticholinergic effects was observed after an administration by inhalation, demonstrating that a lung-selective cholinergic blockade can be obtained through this route of administration.

Pharmacodynamic interaction studies in anesthetized dogs revealed that the treatment with glucocorticoids did not interfere with the bronchodilatory action of tiotropium. Investigations with i.v. theophylline revealed a slight enhancement of the bronchodilatory effect of tiotropium. The bronchodilatory effect of tiotropium and salbutamol were additive in anesthetized dogs. In pregnant rats, excision studies at 10 mg/kg i.v. on day 12 or day 18 of pregnancy showed that while drug-related radioactivity crossed the placenta, the tissue and organ concentrations in the fetus were lower than in maternal tissue. The radioactivity in the fetus was eliminated rapidly. A single 10 mg/kg i.v. dose of [¹⁴C] tiotropium administered to lactating rats resulted in milk: plasma radioactivity ratios of 0.4 (0.5 hour, first sampling time) to 18 at 24 hours and approximately 1.9 % of the dose was estimated to be excreted in the milk over two days. At least four metabolites were detected in milk, one of them identified as N-methylscopine.

The general pharmacodynamic profile of tiotropium does not indicate any additional activity to the well-defined anticholinergic effects.

Clinical Pharmacology

4-year Long Term Efficacy and Safety Study⁵

The long term efficacy and safety of treatment with SPIRIVA was assessed in a four-year multicenter, multi-national, double-blind, randomized, placebo-controlled, parallel-group clinical trial (205.235), involving 5,993 patients with moderate-severe COPD. The mean age of the patients was 65 ± 8 years (range 40 - 88 years) with a post bronchodilator FEV₁ of $\leq 70\%$ of predicted at baseline.

The effect of SPIRIVA on the rate of decline in FEV₁ was investigated in patients with COPD who were permitted all therapy (including short- acting beta-agonists, long-acting beta-agonists, inhaled steroids, or theophyllines) other than inhaled anticholinergics drugs. Long-term outcomes of health-related quality of life, exacerbations, related hospitalizations and mortality were also evaluated.

Study results

SPIRIVA maintained improvements in FEV_1 throughout 4 years but did not alter the annualized rate of decline of FEV_1 . There were no significant differences between treatment groups in the mean annual rate of decline for both of the co-primary efficacy endpoints (either prebronchodilator or post-bronchodilator FEV_1) and FVC from day 30 to the end of treatment.

For mean pre-bronchodilator FEV₁, the estimated mean difference between tiotropium and control groups ranged from 87 to 103 ml (p-value<0.0001), Day 30 to Month 48, with an overall mean difference of 94 ml (p-value<0.0001).

Mortality data were captured as a safety endpoint. During treatment, there was a 16% reduction in the risk of death on SPIRIVA compared to control. The incidence rate of death was 4.10 per 100 patient years in the tiotropium group vs. 4.79 per 100 patient years in the control group. [Hazard Ratio (tiotropium/control) = 0.84, 95% CI = 0.73, 0.97, p = 0.016]. The overall incidence of adverse events, including cardiac and respiratory AEs, was similar between SPIRIVA and placebo during the 4 year treatment period (Table 3 & 4).

SPIRIVA statistically significantly delayed the time to the first exacerbation (p <0.0001) and the time to first hospitalization for an exacerbation (p<0.0025). Based on the Kaplan-Meier estimates, median time to the first exacerbation was estimated to be 12.5 months and 16.7 months in placebo and tiotropium treated patients, respectively. The estimated number of COPD exacerbations per patient year was 0.85 (95%CI 0.81, 0.88) in the placebo group and 0.73 (95%CI 0.69, 0.76) in the tiotropium group. There was no difference in the number of COPD exacerbations leading to hospitalization per patient year between two treatment groups.

There was no treatment difference in the rate of decline of SGRQ scores. Statistically significant differences in favour of tiotropium were observed at all time points for the St.George's Respiratory Questionnaire (SGRQ) total score, activity score, impact score and symptom score (all p-value <0.015). A statistically significantly higher proportion of patients in the tiotropium compared to control groups achieved ≥ 4 unit improvements in the SGRQ total scores from baseline at years 1 (49.1% vs. 41.2%), 2 (47.5% vs. 39.0%), 3 (46.2% vs. 36.5%), and 4 years (44.9% vs. 36.3%) (p<0.001 for all).

Pharmacodynamics

Dose-ranging - Multiple-dose

A 9 μ g dose provided 75%, the 18 μ g dose provided 85%, and the 36 μ g dose provided 92% of the maximum effect. The data suggested that a dose of approximately 18 μ g was superior to lower doses and nearly as effective as a dose of approximately 36 μ g. The increased incidence of dry mouth at and above 36 μ g suggested that a lower dose would be preferable; thereby supporting the proposed dose of 18 μ g. The data also suggested that since the differences between the trough FEV₁ and average FEV_{1(0-6 hr)} response are minimal, a once a day dosing regimen for tiotropium appears to be appropriate.

HandiHaler Flow Rate Characteristics in Patients with COPD

Twenty-six COPD patients with disease severity ranging from 16% to 65% of predicted normal FEV₁ participated in this study. Each patient used the HandiHaler device containing a placebo capsule after being given the standard instructions to inhale slowly and deeply, but at a rate rapid enough to hear the capsule vibrate. Based on *in vitro* observations that capsule vibration and evacuation occurs at a rate of 20 L/min or greater, this was regarded as the minimal critical flow rate for patients to achieve. All 26 patients were able to achieve this flow rate and hear the capsule vibrate. The median inspiratory flow rate for all patients was 30 L/min with a range of 20.4 - 45.6 L/min. As such, the results indicate that COPD patients with a wide range of disease severity based on FEV₁, can generate the minimal required inspiratory flow rate (20 L/min) through the HandiHaler necessary to vibrate the capsule and evacuate the powder from the capsules.

Evaluation of Mucociliary Clearance

As a class, systemically absorbed anticholinergic drugs have been reported to decrease mucociliary clearance. A study was conducted to investigate the effect of three (3) weeks of once daily inhaled tiotropium 18 µg on tracheobronchial clearance (TBC) as assessed by radioaerosol technique in patients with COPD (n=37).

The data showed that once daily inhaled tiotropium resulted in improved penetration of radioaerosol but did not change TBC compared to baseline; however, TBC following tiotropium was apparently delayed compared to placebo. This difference however, was within the prespecified limit for non-inferiority of tiotropium compared to placebo. The deeper penetration of

radioaerosol is attributable to the effectiveness of tiotropium as a bronchodilator in patients with COPD. The deeper penetration of the aerosol particles influenced by the increased airway patency is the likely cause of the apparent slower TBC in the tiotropium group.

Severity of COPD

In COPD patients, disease severity is likely to be confounded with age effects and seems to have no relevant influence on tiotropium absorption.

TOXICOLOGY

Acute Toxicity

The acute inhalation toxicity in mice, rats and dogs was low and independent of the formulation type used (aqueous aerosol, lactose powder). Non-lethal dosages produced clinical signs characteristic of the pharmacodynamic activity of tiotropium (mydriasis, dry mouth and nose) as well as non-specific signs of toxicity (dyspnea, tremor, ataxia, convulsions, loss of motility and body weight). In mice, deaths occurred at 131 mg/kg tiotropium when administered as an aqueous aerosol through nose only exposure (the LD50-value could not be established). No lethal dosage was achieved by the inhalation of either formulation in rats (LD50 > 334.5 mg/kg) or dogs (LD50 > 3.6 and > 0.7 mg/kg). Necropsy of decedents revealed pulmonary emphysema and/or congestion of liver and kidneys. No gross lesions were detected among survivors. The oral LD50 for mice and rats are 219,099 and 1,279,279 times respectively the maximum recommended human dose on a mg/m² basis.

Chronic Toxicity

The repeated-dose toxicity was investigated by inhalation of tiotropium by rats and Beagle dogs for 13 and 52 weeks, by intravenous injection over 4 weeks, and by oral gavage for 13 weeks. In rats and dogs, most in-life and morphological changes were directly or indirectly attributable to the anticholinergic activity of the compound. These changes included mydriasis, increased heart rate, and dry mucous membranes due to lowered secretory activity of the lacrimal glands as well as of the glands of the digestive and upper respiratory tract. The anticholinergic activity of the compound most probably also accounted for distension of the large bowel, and for the species-specific deposition of proteinaceous material in the urinary bladder of male rats. Subsequently, secondary indirect changes developed, such as rhinitis and keratoconjunctivitis sicca, as well as decreased food consumption, body weight gain, liver lipids, serum glucose and triglycerides. Thymic involution and changes of the Harderian gland including chromodacryorrhea were regarded as non-specific responses to stress.

Even low dosages induced signs characteristic of the anticholinergic activity of tiotropium; therefore, a NOTEL could only be established in a limited number of studies. In the rat, the inhalation NOTEL was < 0.013 mg/kg and the inhalation NOTEL in the dog was > 0.010 mg/kg. The few changes that were perhaps unexpected include urogenital tract changes and cataracts in

rats. The urogenital changes are nevertheless considered as sequelae to pharmacological effects and as such are part of a syndrome that includes the prostate. In view of the species-specificity of the syndrome and its harmless nature, it is unlikely to have any influence on human safety assessment. Similarly, although the precise mechanism remains unknown, cataract formation appears to be specific to Wistar rats and to the mode of administration. As the method of administration to the patient avoids direct eye exposure to tiotropium, any risk to patients is negligible.

Reproductive Toxicity

The effects of tiotropium administered via inhalation on the fertility and early embryonal development (Segment I), and on the peri- and postnatal development (Segment III) were assessed in rats, and those on the embryo-fetal development (Segment II) were investigated in rats and rabbits. Dose dependent paternal and maternal toxicity was observed. Embryo-fetal toxicity, considered secondary to maternal toxicity, was observed at high doses in rats and rabbits. There was no impairment of reproductive function of the F_0 generation and no effect on the postnatal development of the F_1 generation. The incidence of variations was increased at dose levels above 0.01 mg/kg but they were of the types encountered in the historical controls. No teratogenicity was noted.

The No Observed Toxic Effect Level (NOTEL) for maternal/paternal toxicity in the rat and rabbit was < 0.01 mg/kg Ba 679 BR and for developmental toxicity 0.01 mg/kg in all three segments when administered by inhalation.

In a general reproduction and fertility study in rats, there was no indication of any adverse effect on fertility or mating performance of either treated parents or their offspring at clinically relevant dosages.

Carcinogenicity and Mutagenicity

Inhalation carcinogenicity studies in mice and rats have revealed no carcinogenic potential at target tiotropium doses up to 2.54, 180 and 75 μ g/kg/day (male mice, female mice and rats, respectively). These doses correspond to about 0.45, 92 and 27 times the maximum recommended human dose (MRHD) on a mg/m² basis.

Results of various mutagenicity studies (Ames test and E coli bacterial gene mutation test, gene mutation test in V79 Chinese hamster cells, *in vitro* cytogenetic study with human lymphocytes, *in vitro* unscheduled DNA-synthesis test, and *in vivo* micronucleus test) were negative.

REFERENCES

Selected Bibliography

- 1. Takahashi T, Belvisi MG, Patel H, Ward JK, Tadjkarimi S, Yacoub MH, Barnes PJ: Effect of Ba 679 BR, a novel Long-acting Anticholinergic Agent, on Cholinergic Neurotransmission in Guinea Pig and Human Airways. Am J Respir Crit Care Med, 150(6) 1640-1645, (1994).
- 2. Haddad EB, Mak JCW and Barnes PJ: Characterization of [3H] Ba 679 BR, a slow-dissociating muscarinic antagonist, in human lung: radioligand binding and autoradiographic mapping. Mol. Pharmacol. 1994;45:899-907.
- 3. Disse B, Speck GA, Rominger KL, Witek TJ, Hammer R: Tiotropium (Spiriva): mechanistical considerations and clinical profile in obstructive lung disease. Life Sci 1999;64(6/7):457-464.
- 4. Van Noord JA, Smeets JJ, Custers FLJ, et al: Pharmacodynamic steady state of tiotropium in patients with chronic obstructive pulmonary disease. Eur Respir J, 2002;19:639-644.
- 5. Takshkin DP, Celli B, Senn S, et al: A 4-Year Trial of Tiotropium in Chronic Obstructive Pulmonary Disease. N Engl J Med 2008;359;15:1543-1554.

PART III: CONSUMER INFORMATION

Pr**Spiriva**® Tiotropium

Capsules for Oral Inhalation (18 µg tiotropium per capsule as tiotropium bromide monohydrate)

Read this carefully before you start taking SPIRIVA and each time you get a refill. This leaflet is a summary and will not tell you everything about this drug. Talk to your healthcare professional about your medical condition and treatment and ask if there is any new information about SPIRIVA.

ABOUT THIS MEDICATION

What the medication is used for:

SPIRIVA is a long-acting bronchodilator for maintenance treatment of bronchospasm associated with Chronic Obstructive Pulmonary Disease (COPD).

What it does:

SPIRIVA contains tiotropium which belongs to a group of medicines called bronchodilators. SPIRIVA helps the muscles around the airways in your lungs stay relaxed for 24 hours making it easier for air to get in and out of the lungs. When you inhale it, it helps you breathe more easily.

When it should not be used:

Do not take SPIRIVA if you are:

- allergic to ipratropium bromide or other drugs which are anticholinergic (contain atropine or its derivatives) or to any component of SPIRIVA;
- under 18 years of age.

SPIRIVA is not a rescue medicine and should not be used on as needed basis for treating sudden breathing problems during exacerbations (flare-ups) of the disease. Your doctor may give you other medicine to use for sudden breathing problems.

What the medicinal ingredient is:

Tiotropium bromide monohydrate

What the non-medicinal ingredients are:

Lactose monohydrate (which contains milk protein)

What dosage forms it comes in:

Capsules for oral inhalation. **DO NOT SWALLOW**.

Each capsule contains a dry powder blend of 18 µg tiotropium (equivalent to 22.5 µg tiotropium bromide monohydrate) with lactose monohydrate (which contains milk protein) as the carrier. SPIRIVA capsules are light green, with TI 01 printed on one side of the capsule and the Boehringer Ingelheim company logo on the other side. Ten SPIRIVA capsules are packaged in an aluminum /

PVC / aluminum blister card. One blister card consists of two 5-cavity strips joined along a perforated line.

SPIRIVA capsules are partially filled but contain exact amount of medication as declared on the label.

WARNINGS AND PRECAUTIONS

BEFORE you use SPIRIVA, talk to your doctor or pharmacist if:

- You may be pregnant or wish to become pregnant;
- You are a breastfeeding mother;
- You are taking any medications including eye drops, this includes those you can buy without prescription;
- You have any other medical problems such as difficult urination or enlarged prostate;
- You have eye problems, such as glaucoma or eye pain;
- You have any allergies to food or drugs;
- You are allergic to lactose (milk sugar);
- You have problems with your kidneys.

These capsules are intended for inhalation only. **DO NOT SWALLOW!**

SPIRIVA should not be used more frequently than once daily. Do not exceed the prescribed dose.

This medication has been prescribed for you and should not be given to other people.

Avoid getting the drug powder into your eyes. This may result in eye pain and/or discomfort, temporary blurring of vision, and/or coloured images in association with red eyes. These may be signs of acute narrow-angle glaucoma. Should any of these symptoms develop, consult a doctor immediately.

If you have any questions about SPIRIVA or the HandiHaler® device, contact your doctor or pharmacist.

Contact your doctor immediately if:

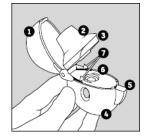
- you require more than one dose per day to relieve your breathing problems;
- your shortness of breath becomes worse;
- you don't get the same benefit from your medicine as you did before;
- you have breathing difficulties and chest pain;
- you experience difficulty with urination.

INTERACTIONS WITH THIS MEDICATION

As with most medicines, interactions with other drugs are possible. Tell your doctor, nurse, or pharmacist about all the

medicines you take, including drugs prescribed by other doctors, vitamins, minerals, natural supplements, or alternative medicines.

Medicines similar to SPIRIVA (other short- or long-acting muscarinic antagonists) used for your lung disease may interact with SPIRIVA and increase the risk of experiencing possible side effects.



1 Dust cap
2 Mouthpiece
3 Mouthpiece ridge
4 Base
5 Piercing button
6 Centre chamber
7 Air intake vents

PROPER USE OF THIS MEDICATION

SPIRIVA has been prescribed to treat your current condition. DO NOT give it to other people. Always use SPIRIVA exactly as your doctor has told you. You should check with your doctor or pharmacist if you are not sure.

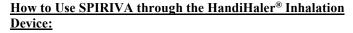
SPIRIVA should be administered once daily by inhalation only through the HandiHaler® inhalation device. The HandiHaler® enables you to inhale the medicine contained in the SPIRIVA capsule that your doctor has prescribed for your breathing problems. The HandiHaler® is especially designed for SPIRIVA; you must not use it to take any other medication. Likewise, you should not take your SPIRIVA capsules with any device other than the HandiHaler®. You can use your HandiHaler® for up to one year to take your medication before needing a replacement. Before starting treatment with SPIRIVA, be certain that you are completely familiar with the use and proper care of the HandiHaler® device.

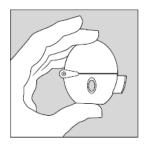
If you are unable to inspire through the HandiHaler[®] to make the SPIRIVA capsule vibrate, consult your physician.

Usual dose:


One (1) SPIRIVA capsule is to be inhaled once daily, preferably at the same time each day, only with the HandiHaler® inhalation device. DO NOT SWALLOW!

Do not use another type of inhaler with the SPIRIVA capsules. Do not use other capsules in the HandiHaler® inhalation device.

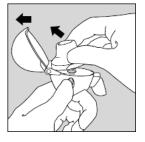




1. Become familiar with the HandiHaler® device.



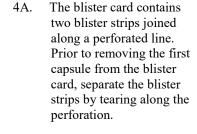
2. To release the dust cap, press the green piercing button completely in and let go.

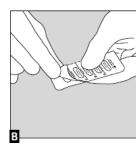


3. Open the dust cap completely by pulling it upwards, then open the mouthpiece by pulling it upwards.

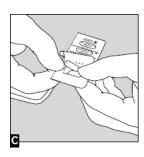




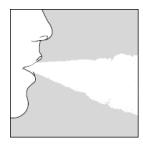




4B. **Immediately** before use, peel the aluminum back foil until **one** capsule is fully visible. After opening a strip, the in-use shelf life of the remaining capsules in the strip is 5 days.



4C. Remove one SPIRIVA capsule from the blister. Do not expose more than one capsule. If more than one capsule is exposed, you should discard the exposed unused capsules. Do not store the capsule in the HandiHaler® device.

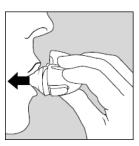


8. If you feel that your chest is congested with mucus, try to cough to clear your lungs before you inhale SPIRIVA.
Breathe out completely.
Important: Do not breathe into the mouthpiece at any time.

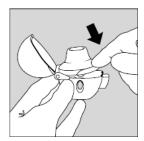
Hold the HandiHaler® by the grey base. **Do not**



5. Place the capsule in the centre chamber. It does not matter which end of the capsule is placed in the chamber.



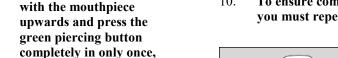
block the air intake vents. Raise the HandiHaler® to your mouth and close your lips tightly around the mouthpiece. Keep your head in an upright position and breathe in slowly and deeply but at a rate sufficient to hear or feel the capsule vibrate. Breathe in until your lungs are full; then hold your breath as long as comfortable (try counting to 10) and at the same time take the HandiHaler® out of your mouth. Resume

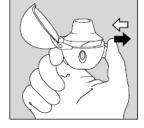


6. Close the mouthpiece firmly until you hear a click, leaving the dust cap open.

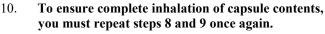
Hold the HandiHaler®

and release. This makes





holes in the capsule and allows the medication to be released when you breathe in. The piercing of the SPIRIVA capsule may produce small gelatin pieces. Some of these small pieces may pass through the screen of your HandiHaler® device into your mouth or throat when you breathe in your medicine. This is normal. The small pieces of gelatin should not harm you.





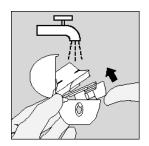
11. Open the mouthpiece again. Tip out the used capsule and dispose. Do not touch the used capsules. If the dry powder gets on your hands, make sure you wash your hands thoroughly.

normal breathing.

12. Close the mouthpiece and dust cap for storage of your HandiHaler® device.

When and how should you clean the HandiHaler®?

It is important to clean the HandiHaler® once a month as follows:



- 1. Open the dust cap and mouthpiece.
- 2. Open the base by lifting the piercing button.
- 3. Rinse the complete inhaler with warm water to remove any powder.
- 4. Dry the HandiHaler® thoroughly by tipping excess of water out on a paper towel and air-dry afterwards, leaving the dust cap, mouthpiece and base open. It takes 24 hours to air dry, so clean it right after you used it and it will be ready for your next dose. The outside of the mouthpiece may be cleaned with a moist but not wet tissue if needed.

Do not place HandiHaler® in the dishwasher.

Overdose:

In case of accidental drug overdose, contact a healthcare practitioner, hospital emergency department or regional Poison Control Centre immediately, even if there are no symptoms.

Missed Dose:

If you forget to take a dose, take one as soon as you remember but do not take two doses at the same time or on the same day. Then take your next dose as usual.

Driving and using machines:

The occurrence of dizziness or blurred vision may influence the ability to drive and use machinery.

SIDE EFFECTS AND WHAT TO DO ABOUT THEM

Side effects may include:

- Cough, dry mouth or throat, bad taste;
- Dizziness;
- Hoarse voice;
- Rash, itching;
- Difficulty in sleeping;
- Heartburn;
- Constipation;
- Sore throat;
- Sinus infection;
- Inflammation of the mouth, gums and/or tongue;
- Nosebleed:
- Infections or ulcerations of the skin;
- Dry skin.

Check with your doctor if the dry mouth or bad taste persists or if you experience constipation for a prolonged period of time.

SERIOUS SIDE EFFECTS, HOW OFTEN THEY HAPPEN AND WHAT TO DO ABOUT THEM						
Symptom / effect		Talk with your doctor or pharmacist		Stop taking drug and		
		Only if severe	In all cases	seek immediate medical help		
Uncommon (< 1/100 patients)	Oropharyngeal candidiasis: fungal infection of the oral cavity and throat		*			
	Fast or irregular heartbeat			✓		
	Skin rash/hives	✓				
Rare (<1/1000 patients)	Urinary retention: difficulty and pain when passing urine, urinating frequently, urination in a weak stream or drips Eye disorders: new or worsened pressure in your eyes, eye pain or discomfort, blurred vision,		√	✓		
	seeing halos or rainbows around items or red eyes					
	Paradoxical bronchospasm: tightness of the chest associated with coughing, wheezing, or breathlessness immediately after inhalation (bronchospasm)			*		
	Difficulty in swallowing			✓		
	Intestinal obstruction: absence of bowel movements			✓		
	Urinary tract infection		✓			

SERIOUS SIDE EFFECTS, HOW OFTEN THEY HAPPEN AND WHAT TO DO ABOUT THEM

Symptom / effect		Talk with your doctor or pharmacist		Stop taking drug and
		Only if severe	In all cases	seek immediate medical help
	Serious allergic reaction: rash, hives, swelling of the face, lips, tongue or throat, difficulty swallowing or breathing			*
Not Known	Swelling of joints	✓		
	Dehydration	✓		

This is not a complete list of side effects. For any unexpected effects while taking SPIRIVA contact your doctor or pharmacist.

HOW TO STORE IT

Keep SPIRIVA and your HandiHaler[®] inhalation device in a cool dry place at room temperature between 15-25°C. Protect from moisture. Do not freeze. The capsules should not be exposed, either in the blister pack or in the inhaler, to extreme temperatures, i.e. they should not be exposed to sunlight or to heat and humidity. Your bathroom or car are not good choices.

Keep out of the sight and reach of children.

Reporting Side Effects

You can report any suspected side effects associated with the use of health products to Health Canada by:

- Visiting the Web page on Adverse Reaction Reporting (https://www.canada.ca/en/health-canada/services/drugs-health-products/medeffect-canada.html) for information on how to report online, by mail or by fax; or
- Calling toll-free at 1-866-234-2345.

NOTE: Contact your health professional if you need information about how to manage your side effects. The Canada Vigilance Program does not provide medical advice.

MORE INFORMATION

If you want more information about SPIRIVA:

- Talk to your healthcare professional.
- Find the full product monograph that is prepared for healthcare professionals and includes this Patient Medication Information by visiting the Health Canada website (https://www.canada.ca/en/health-canada.html), the manufacturer's website (http://www.boehringer-ingelheim.ca), or by calling the manufacturer, Boehringer Ingelheim (Canada) Ltd., at: 1-800-263-5103, ext. 84633.

This leaflet was prepared by Boehringer Ingelheim (Canada) Ltd. The information in this leaflet is current up to the time of the last revision date shown below, but more current information may be available from the manufacturer.

Last revised: November 24, 2017